SWING SIGN

SPECIFICATIONS

Visual Panel Area 990 x 640mm

Base Capacity 30 litres (1 litre of water weighs 1 kg)

SYSTEM SIZES

Assembled Size 1215(h) x 740(w) x 610(d)mm

Assembled Weight 41kg (with water)

Boxed Size Box 1= 1240(I) x 760(w) x 90(d)mm Box 2= 750(I) x 620(w) x 160(d)mm

BOXED WEIGHT 11kg

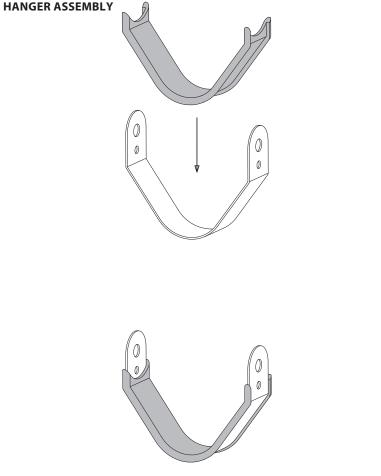
COMPONENT LIST

Aquabase Prime 1 off Aluminium Panel 1 off steel frame 1 off plastic base 1 off 4mm allen key 1 off box spanner 1 off filler cap

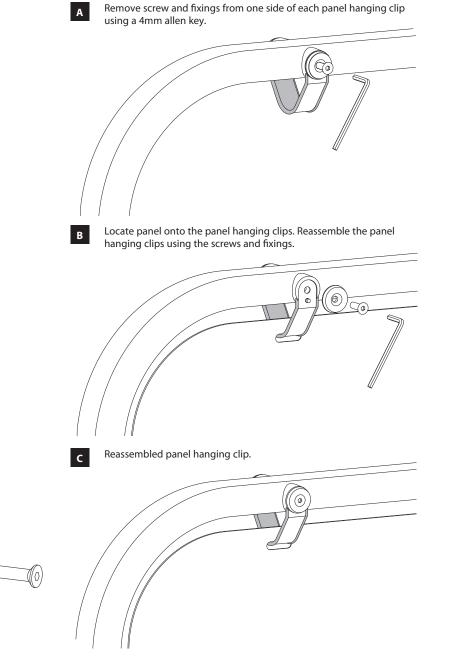
Items attached to steel frame: 2 off panel hanging clip 2 off hanger covers 4 off screw 4 off saddle washer 4 off finishing washer 2 off M12 nut 2 off washer

See overleaf for Aquabase Swap specifications and components list

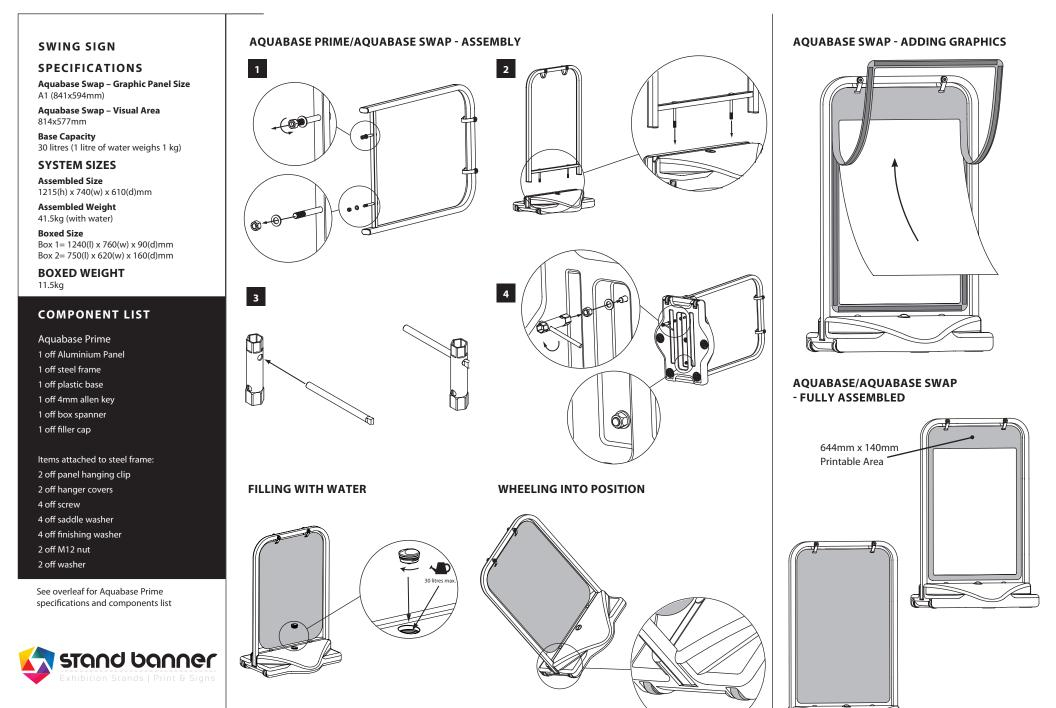




AQUABASE PRIME/AQUABASE SWAP - PANEL ATTACHMENT



Issue 6 - February 2017



N.B. 1.5kg of refined salt is included inside base to prevent the water freezing.

Issue 6 - February 2017